Letter from SuMi TRUST - Current Shape of Japan

Inflation outlook and the implication for Japanese corporate earnings Written by Takayuki Toji

July 2022

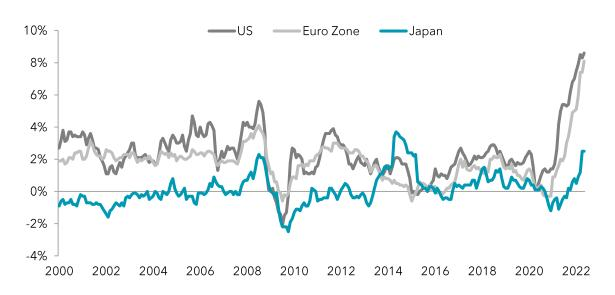
Executive Summary

- 1. Concerns over inflation are sweeping across the globe and Japan is no exception. The weaker yen could possibly accelerate the trend via higher prices of importing goods.
- 2. However, we believe that concerns over inflation in Japan are overblown and the risk of negative impact is not large as corporate guidance for sales is bullish while there is conservatism left in earning guidance. SuMi TRUST expects double-digit earnings growth in FY2022.
- 3. The underlying economy has been strong as the economy resumes, which should support the solid earnings growth.

Japan's Consumer Prices make their biggest jump in over seven years

Inflation has been the largest threat to the global economy. Major central banks including the Federal Reserve Bank (FRB) and the European Central Bank (ECB) have been tightening their monetary policies to fight inflation. However, the story is slightly different in Japan. After decades of very low inflation, Japan's consumer price index, a broad-based measure of prices for goods and services, increased 2.5% in May from a year earlier. While it is the biggest jump in seven years, it is much slower than the pace of increase in western economies (Figure 1). Meanwhile, the Corporate Goods Price Index (CGPI), which measures the prices for goods purchased by Japanese companies, jumped 9.3% in June compared to a year ago (Figure 2). A huge gap between the two economic indicators shows that Japanese companies are reluctant to pass on rising input costs to households because many retailers intend to maintain their market share amid the overcrowded landscape within the industry.





Source: Bloomberg and SuMi TRUST (as of May 2022)

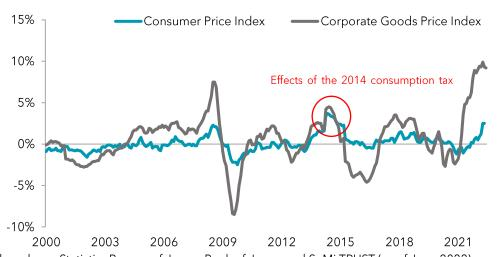


Figure 2. Consumer Price Index and Corporate Goods Price Index (Year over year %)

Source: Bloomberg, Statistics Bureau of Japan, Bank of Japan and SuMi TRUST (as of June 2022) *Consumer Price Index (CPI) is calculated by comprehensive price changes of goods and services purchased by households. It is measured by the Ministry of Internal Affairs and Communications, Statistics Bureau of Japan. Historical data until May 2022.

**Corporate Goods Price Index (CGPI) measures the price developments of goods traded within the corporate sector. Its purposes are: to grasp supply-demand trends in goods, to assess economic developments and monetary policy; to act as a deflator; and to provide a reference index for price-setting activities in the corporate sector. It is measured by the Bank of Japan. Historical data until June 2022.

Amid the Final Demand – Intermediate Demand Price Indexes (FD-ID Price Indexes), newly introduced indexes by the Bank of Japan, showing aggregating prices of goods and services by demand stage, the price for raw materials continued to spike in May and increased by 41.3% from a year earlier (Figure 3). The price for intermediate materials also increased 14.6% year over year. Global commodity inflation and the Japanese Yen's depreciation to two-decade lows have pushed up input costs for Japanese companies. Despite the input costs being at an elevated level, the price increase for final goods is somewhat muted with only 3.0% YoY growth in May. Meaning Japanese companies have not passed on rising input costs to households, which have created a gap between CPI and CGPI % change rates.

If Japanese companies continue to absorb the increase in costs instead of passing it through to households, inflation can potentially squeeze their margin and compress their earnings. However, we do not expect that to happen in the near term. Within all industries, the weight of import costs is roughly 15% of the total cost, which includes goods, services and employment. Even with the 40% rise in the import price index, it will only increase their costs by about 6%. Since Japanese companies' sales from overseas account for 40% of their total sales, the 15% decline in the Yen will be more than enough to offset the cost increase. In addition, the Japanese government has already launched relief packages to fight inflation (1.5 trillion yen to address soaring crude oil, 6.5 trillion yen to support small to mid-size businesses on an overall project scale basis) which will likely take pressure off those companies that struggle with inflation.



Figure 3. The Final Demand - Intermediate Demand Price Indexes (FD-ID Price Indexes, 2015=100)

Source: Bank of Japan and SuMi TRUST (as of May 2022)

*The Final Demand - Intermediate Demand Price Indexes (FD-ID Price Indexes) are comprised of the FD index (Final Demand) and four ID indexes (Intermediate Demand). Four stages of intermediate demand are divided from upstream to the downstream stage in the production flow and compiling the ID indexes for Stage 1 (the most upstream stage) to Stage 4 (the most downstream).

**In this chart, we categorize "ID index stage 1" as Raw materials, "the average of ID indexes Stage 2-4" as Intermediate materials, and "FD index" as final goods and services.

Profit has not deteriorated while input costs have been rising

So far, there have been no signs that inflation is putting pressure on corporate earnings. According to the Financial Statements Statistics of Corporations conducted by the Ministry of Finance for Q1 2022, Japanese companies' sales/earnings growth rate (year-over-year) were 7.9%/13.7% respectively, showing substantial improvement as the economy resumes. The figures were also pushed up by increased exports and expansion of sales from overseas operations in JPY terms due to the currency's decline against the US dollar. The profits of TOPIX companies are projected to remain on an upward trajectory (Figure 4).

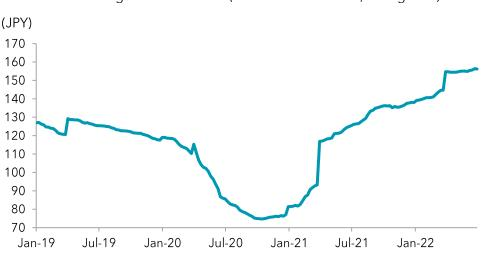


Figure 4. TOPIX EPS (Consensus estimates, rolling 12M)

Source: Bloomberg and SuMi TRUST (as of July 2022)

While streets are bullish on corporate earnings, many Japanese companies are guiding conservatively. According to the June Tankan, a short-term economic survey for enterprises in Japan conducted by the Bank of Japan, Japanese companies that participated in the survey are expecting their sales for FY2022 to be up 4.3% y/y while estimating their profit for FY2022 to be down 3.6% y/y. Given the bullish outlook for sales, we believe the profit guidance may be somewhat conservative and there is still significant room to absorb cost increases associated with inflation. In addition, the companies are still not fully taking the weak yen into account for their guidance. Their JPY/USD FX assumption for FY2022 stands at 119 yen overall and exporters are expecting 117 yen for their assumption for FY2022. While it is revised up from March, it still stands at quite a conservative level, which should support upward revision of profit going forward (Figure 6). In addition, the percentage of overseas sales of Japanese companies is 54% in the manufacturing industry, 22% for non-manufacturing, and 40% for all industries (Figure 7).

Figure 5. Corporate guidance for F12022 (year-over-year growth rate)				
		June Survey	Revision % from March survey	
Sales	Manufacturing	6.30%	3.50%	
	Non-manufacturing	3.30%	1.60%	
	All industries	4.30%	2.30%	
Current Profit	Manufacturing	-7.90%	2.20%	
	Non-manufacturing	0.50%	7.90%	
	All industries	-3.60%	5.10%	
Profit margin	Manufacturing	7.61%	-0.10%	
	Non-manufacturing	4.72%	0.27%	
	All industries	5.74%	0.15%	
Net income	Manufacturing	-7.50%	-1.00%	
	Non-manufacturing	0.80%	8.80%	
	All industries	-3.40%	3.80%	

Figure 5. Corporate guidance for FY2022 (year-over-year growth rate)

Source: Bank of Japan and SuMi TRUST (as of June 2022)

*The responding period for the June survey was March 30 to June 30. The number of enterprises that participated in this survey was 9,313 (3,832 manufacturing and 5,492 non-manufacturing companies). **Profit margin is a ratio of profit to sales.

Figure 6. Average of predicted exchange rates for overall businesses

	Mar	June
JPY/USD	111.92	118.96
JPY/EUR	128.18	131.60

Source: Bank of Japan and SuMi TRUST (as of June 2022)

Figure 7. Share of overseas sales in Total Sales in FY 2021 (actual results)

	FY2021
Manufacturing	54.2%
Non-manufacturing	22.3%
All industries	40.1%

Source: Bank of Japan and SuMi TRUST (as of June 2022)

Based on research by our analyst team, SuMi TRUST expects profit for FY2022 to be up 14.9% year-over-year (Figure 8). Our estimate for operating profit growth rate was 4.7% a month earlier (as of May 24), with internal demand driving the estimates higher while external demand remains solid. We predict recovery in consumption to drive internal demand and the weak yen to support earnings on the external demand side. Our assumption for JPY/USD FX stands at 130 yen.

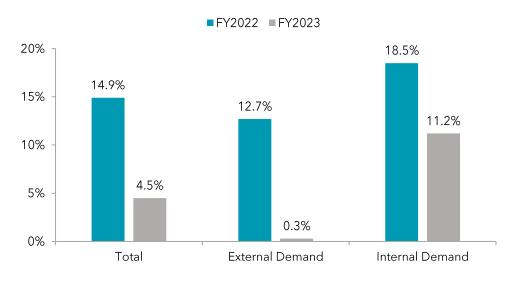


Figure 8. Earnings Forecast by SuMi TRUST

Source: SuMi TRUST (as of June 2022)

*Estimates for profit (Operating + non-operating profit) growth rate (Year-over-year) as of 2022/6/22.

**Estimates for Nikkei 225 companies ex-financial, wholesalers and utilities.

***FX assumption: USD/JPY=130, EUR/JPY=140.

Economic recovery on track

Despite high inflation, consumer spending in Japan remains resilient and recovery is on track. According to a household survey conducted in May 2022, real consumption expenditure (for households of two or more persons) declined 1.9% from a month earlier after rising for two consecutive months. However, the breakdown (Figure 9) shows that consumption in services has accelerated whilst ongoing supply chain disruption weighed on spending in auto purchases. Within service spending, the first major holidays in three years with no restrictions resulted in spending in lodging to grow 80.2% year over year. We expect consumers to spend more on services that were restricted during the pandemic such as eating out, lodging as well as travelling. The data from the Japan Food Service Association also shows that seated dining has continued to recover at a fast pace. As for spending on goods, data from the Japan Department Store Association shows that consumption of luxury goods at department stores, where there is no supply chain disruption, is accelerating; showing pent-up demands are evidently strong (Figure 10). As COVID-19 restrictions have slowly lifted in Japan, recovery should continue. The appetite to spend will support recovery. In addition, household deposits accumulated during the pandemic are still close to a record high. Excess household savings will be a tailwind for pent-up demand (Figure 11). As there were a few factors to weigh on consumption last year such as the resurgence of new infection cases of COVID-19 or bad weather during August through September, year-overyear comparison looks positive going forward. Given there are several factors to support consumer spending, it is unlikely that global inflation will damage consumption in the near term.

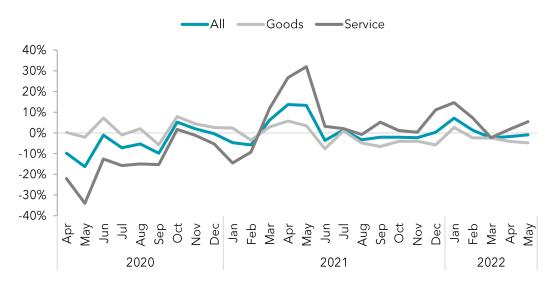


Figure 9. Real Consumption by categories (Year-over-year %)

Source: Ministry of Internal Affairs and Communications, SuMi TRUST (as of May 2022)

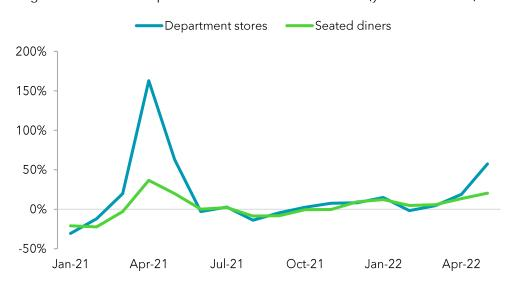
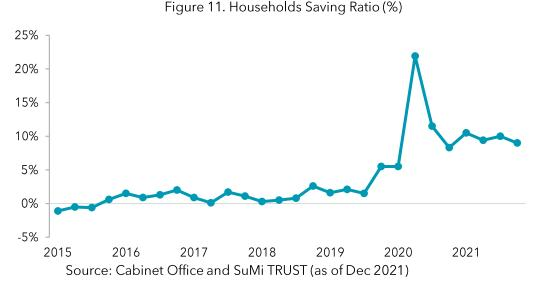


Figure 10. Sales for Department stores and seated diners (year over Year %)

Source: Japan Department Store Association, Japan Food Service Association, SuMi Trust (May 2022) Note: Department store sales is adjusted for number of department stores.



*Saving ratio = Saving / Disposable income + (adjustment for the change in pension entitlements, receivable)

In summary, Japan stands in a unique position where the country faces less inflation pressure compared to other countries. Since Japanese companies are leaving room in their guidance to absorb higher costs, it is very unlikely that companies will increase prices high enough to damage consumption. Hence, SuMi TRUST believes the recovery of the Japanese economy is on track. On the other hand, we understand that risk factors lie outside of Japan such as recession fears in the US or China that would potentially cause downward pressure on the global economy. We remain bullish regardless of uncertainty overseas, as the driver of Japan's economic recovery will be domestic factors. We will pay close attention to the risk factors and the potential impact of external factors.

About Writer Takayuki Toji, Economist

Takayuki Toji has been an economist since April 2013. He gained experience at the Japan Center for Economic Research and Research Development at Sumitomo Mitsui Trust Bank. Takayuki has a BA in economics from Kyoto University and began his career at SuMi TRUST in 2010.





Disclaimer – UK

This marketing communication is issued by Sumitomo Mitsui Trust International Limited ("SMTI"). SMTI is authorised and regulated by the United Kingdom's Financial Conduct Authority (the "FCA"), whose address is 12 Endeavour Square, London, E20 1JN, United Kingdom.

This marketing communication has been made available to you only because SMTI has classified you as a professional client in accordance with the FCA's rules. If you have received this marketing communication from a source other than SMTI, you should contact SMTI before using it or relying on it. You must not send this marketing communication to any other person without first having received written approval from SMTI.

The information contained in this marketing communication (the "Material") is being made available for information purposes only and is designed to provide information on the investment services which SMTI may offer to clients.

Nothing in the Material amounts to or should be construed as an actual offer by

SMTI to provide any investment services to any person. If SMTI agrees to provide any investment services to any person, those services will be the subject of a separate written agreement between SMTI and that person. Furthermore,

the Material has not been prepared with any consideration of the individual circumstances of any person to whom it is communicated.

Accordingly, it is not intended to, and does not, constitute a personnel recommendation in relation to the purchase or sale of, or exercise of any rights in relation to, any financial instruments or advice in relation to any investment policy or strategy to be followed. The Material also does not contain the results of any investment research carried out by SMTI and is not intended to amount to a financial promotion of any particular financial instrument which may be referred to in it.

While SMTI uses all reasonable endeavours to ensure the Material is accurate, it has not been prepared with a view to any person relying on it. Accordingly, SMTI accepts no responsibility for any loss caused to any recipient of this document as a result of any error, inaccuracy or incompleteness in the Material, nor for any error in the transmission or receipt of this communication.

Any enquiries regarding the products should be made to:

Hirofumi Hayashi

Head of Investment Management Department

Sumitomo Mitsui Trust International Limited

155 Bishopsgate, London EC2M 3XU, United Kingdom

Direct: +44 (0)20 7562 8405

Email: imd@smtil.com

Sumitomo Mitsui Trust International Limited is authorised and regulated by the

Financial Conduct Authority

© Sumitomo Mitsui Trust International Limited 2025